CLEO SILENT P3

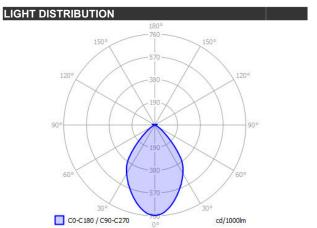
SPECIFICATIONS		
MOUNTING		TRACK
POWER	[W]	7
LAMP		built-in LED
LUMINOUS FLUX*	[lm]	655
LIGHT COLOUR	[K]	2700
CRI		>80
BEAM ANGLE	[°]	-
AVERAGE LIFETIME	[h]	L80/B50.000
LUMINOUS EFFICACY	[lm/W]	93
DOWED OUDDLY	D (7 f 4 7	000 0401/ 4 0 50/00 11

POWER SUPPLY [V] [A] 220-240V AC 50/60 Hz
LED-DRIVER INCLUDED
DIMMING PHASE DIM
THROUGH-WIRING NO

MATERIAL ALUMINUM INGRESS PROTECTION IP20
PROTECTION CLASS I
NET WEIGHT [kg] 1,16
GROSS WEIGHT [kg] 1,20

COLOUR (HOUSING) BRASS
COLOUR (HOUSING) BLACK ~RAL9005





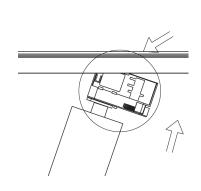
*Luminous flux values are nominal LED data at a operating temperature of 25° C

OPTIONS / OPTIONAL ACCESSORIES

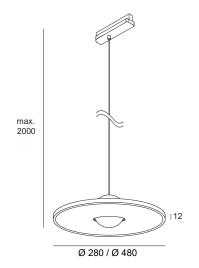
CEILING HOUSING FOR MULTIPLE PEDANTS LP5/ LP7/ LP8/STAR CABLE KIT 5 5000mm cable ARCHISONIC® acoustic material #280mm / \$\text{ \$\text{\$4500mm}\$}\$

Colours 542 - charcoal 108 - ground black brass 810 - midnight 439 - moos 410 - winter sky 139 - honeycomb

TRACK MOUNTING



FIXTURE DIMENSIONS











IP20

DLS LIGHTING

_

www.dlslighting.com